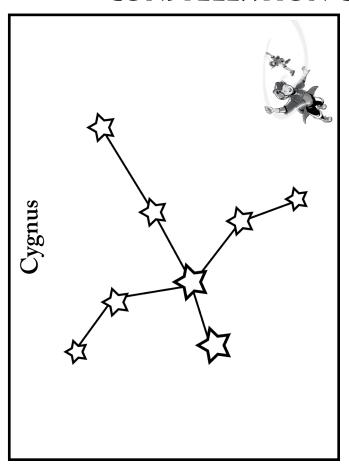
## **CONSTELLATION CARDS TEMPLATE**

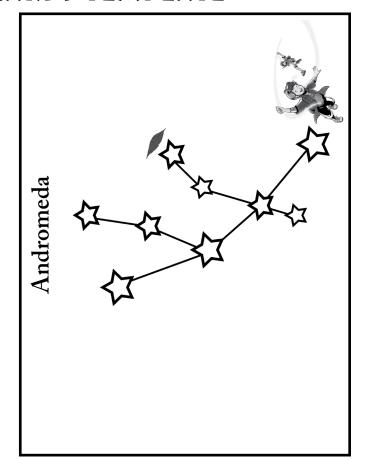
The following constellation cards can be cut out and glued to an index card. Then, use the tip of a pencil, pen, or other pointed object to poke a hole where each of the stars is located. The cards can then be used in a shoe-box planetarium or you can simple shine a flashlight behind them in a darkened room to have the constellation appear on the opposite wall. The cards go with the following post:

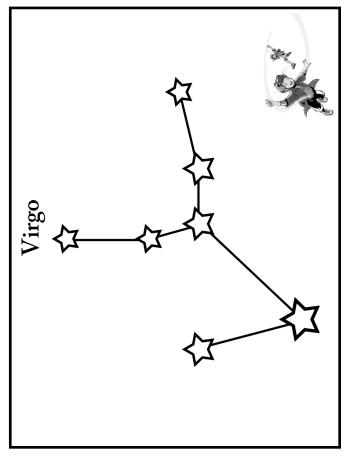
https://elementalscience.com/blogs/science-activities/3-simple-science-activities-constellations

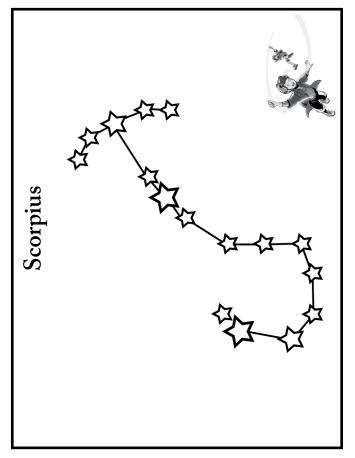


## **CONSTELLATION CARDS TEMPLATE**









## **CONSTELLATION CARDS TEMPLATE**

